## Watercolor Studies

Towers, one building wolum with intersecting walls dividing the spaces and adds protection.



CURVED PROTECTRION WITH OPEN CANAL

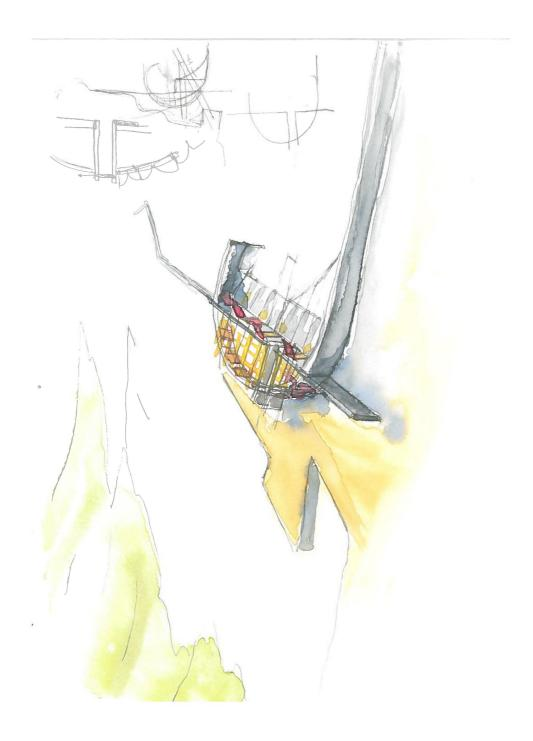


Towers and wood grid system, Versatile use of rooms opens up areas and lets public inn. Access to water by landscaping edge. One big opening to exposed side

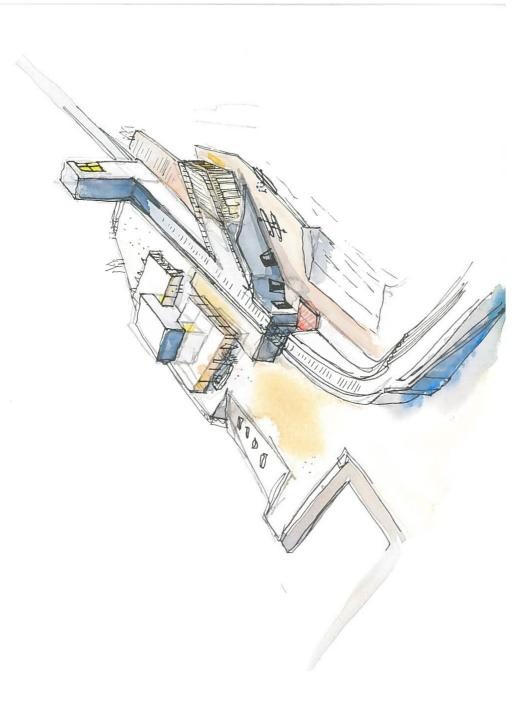


One curved wall becomes the building links the wall and the house Exposed side and semi exposed One open gate Several access points in the house interior wood system?

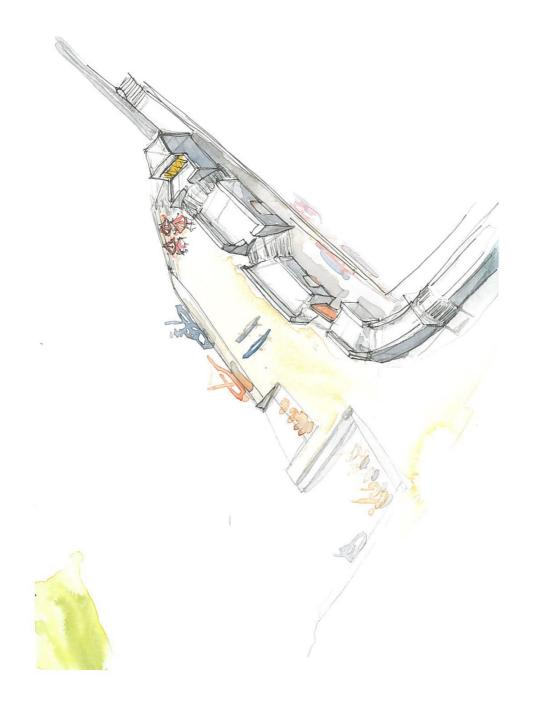
What is material? Where is the barrier? What happens on protected side?



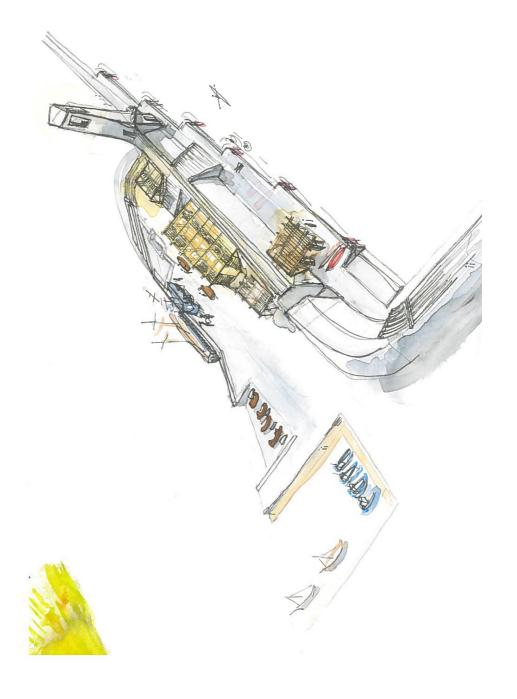
Divided building mass
Shipyard a seperate volume with closer connection to edge.
Wall becomes building and spreads out
Tower



Wall fragmentet into buildings. Access between volumes



WALL APPERAS SOLID, ATTACHED WOOD VOLUMES THAT INTERACT WITH THE COINCRETE. ACCESS EXTRUDED FROM WALL



WALL APPERAS SOLID, ATTACHED WOOD VOLUMES THAT INTERACT WITH THE COINCRETE. POSISTIONED WITH ANGLE TO BALANCE OUT THE BACKBONE METAPHOR OF THE WALL - SHOULDER- HIP - FEET

ACCESS CUT INTO WALL

